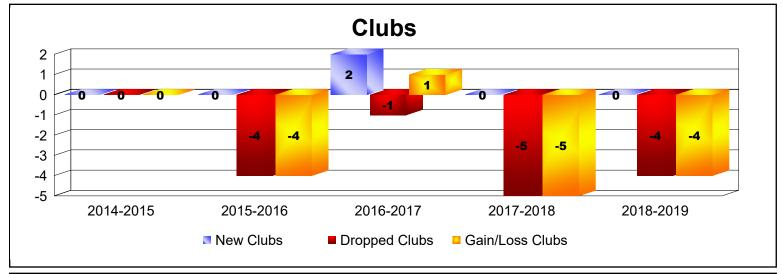
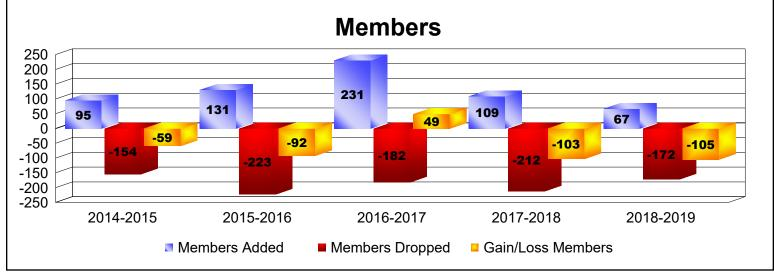
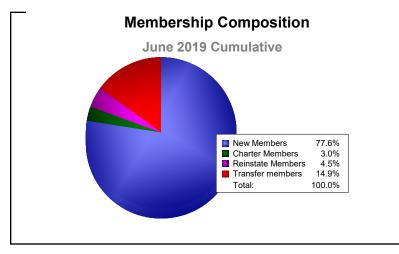
District 31 S

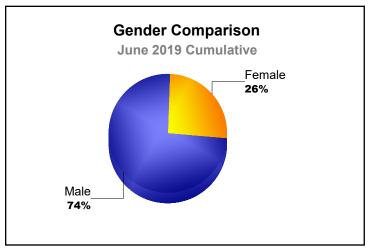
As of June 2019 Cumulative

Year	New Clubs	Dropped Clubs	Gain/ Loss Clubs	New Members	Charter Members	Reinstate Members	Transfer Members	Total Member Added	Total Members Dropped	Gain/ Loss Members
2014-2015	0	0	0	85	0	6	4	95	-154	-59
2015-2016	0	-4	-4	119	0	9	3	131	-223	-92
2016-2017	2	-1	1	119	76	8	28	231	-182	49
2017-2018	0	-5	-5	96	2	4	7	109	-212	-103
2018-2019	0	-4	-4	52	2	3	10	67	-172	-105
Average	0	-3	-2	94	16	6	10	127	-189	-62









MBR0065 Page 1 of 1 10/23/2019 1:29:20PM